

BOARD OF DIRECTORS PUBLIC SESSION, FY 15-Q4 & YTD

ACA Q4 HIGHLIGHTS

Business Attraction & Expansion

- Q4: 4,690 jobs, \$453.4 million in capital investment
- FY15 Results

Trade & International Growth

- International Paris Air Show
- Arizona Trade and Investment Office in Mexico City

Innovation & Entrepreneurship

Arizona Innovation Challenge



FY2015 CURRENT CLIENT ACTIVITY



















gingerbread ★ shed



































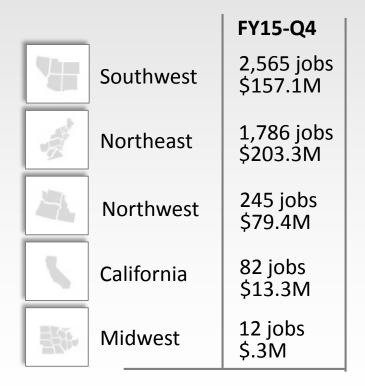




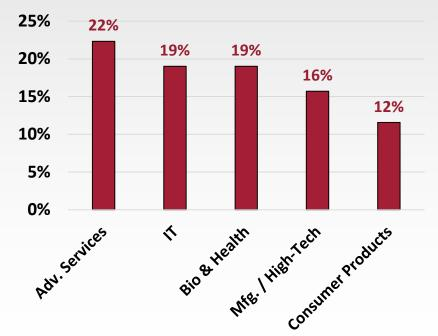
ACA FY2015-Q4 RESULTS

29 Q4 Projects

4,690 New Jobs\$ 453.4 million in CapEx\$ 41,142 Average Wage



FY15 Won Projects by Industry





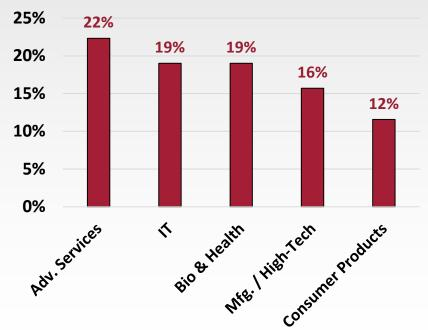
ACA FY2015 RESULTS

120 FY15 Projects

18,314 New Jobs\$ 1.51 Billion in CapEx\$ 51,809 Average Wage



FY15 Won Projects by Industry





ACA BUSINESS PLAN: KEY METRICS

Key Metric	Actual	FY'15	% to	FY'16
	YTD	Goal	Goal	Goal
Jobs	18,314	15,000	122%	17,000
Cap Ex	\$1.51B	\$1.2B	126%	\$1.3B
Avg. Salary	\$51,809	\$53,439	97%	\$55,145
Net New Opportunities Added to Pipeline	308	300	102%	320



CEO UPDATE: TRADE MISSIONS

Trade Delegation, MEXICO

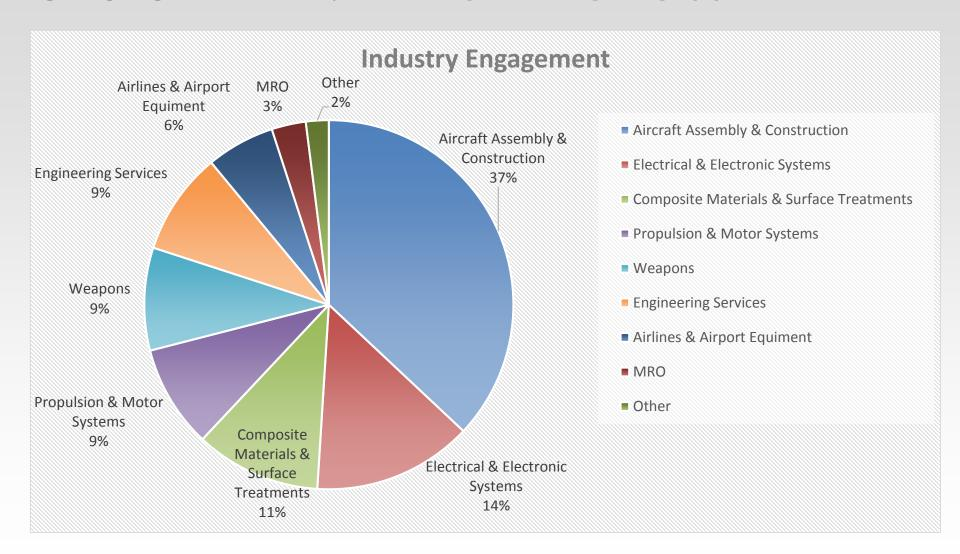
- Discussions with top industry and government leaders
- First and only Letter of Intent between a U.S. state and INADEM
- \$15.9 billion in bilateral trade (2014; record)

2015 Paris Air Show, FRANCE

- One-on-one meetings with 35 top industry leaders
- Business attraction and prospecting
 - Qualified opportunities: 1,783 jobs

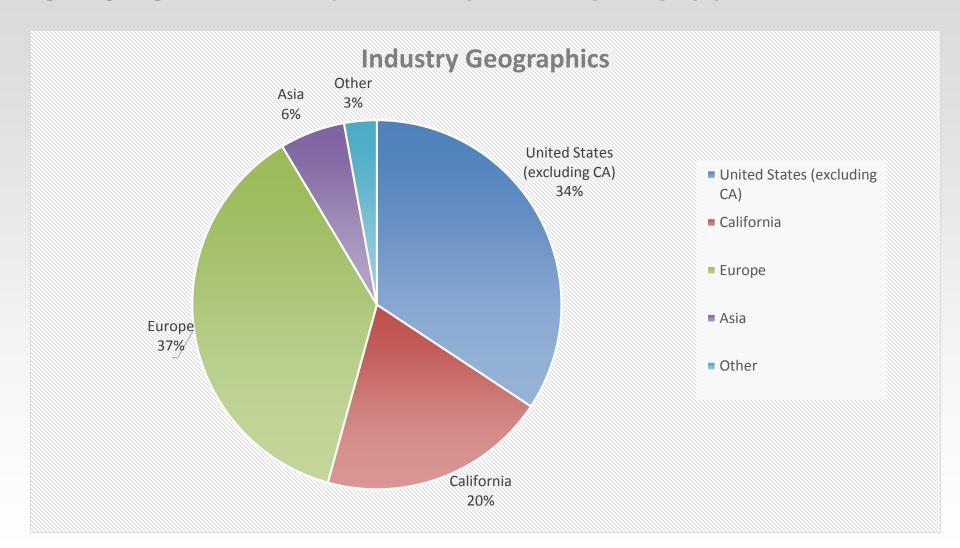


CEO UPDATE: PARIS AIR SHOW





CEO UPDATE: PARIS AIR SHOW





ACA JOBS AND PIPELINE REPORT

KEVIN J. SULLIVAN, SENIOR VICE PRESIDENT BUSINESS ATTRACTION & EXPANSION



ACA BUSINESS PIPELINE

223 Opportunities\$ 11.2 billion in CapEx42,469 New Jobs\$ 46,556 Average Wage

Origin (Attraction)



Northeast: 17%



Midwest: 20%



Southwest: 12%



California: 16%



International: 21%



Southeast: 8%

Industry (Total)

- 23% Manufacturing
- ➤ 9% Renewable
- > 8% A&D
- > 16% Traditional

- > 12% IT/Software
- ➤ 12% Business/Financial
- ➤ 15% Consumer Products
- ➤ 5% Bio/Healthcare



ACA BUSINESS EXPANSION PIPELINE

62 Opportunities\$ 570.7 million in CapEx4,789 New Jobs\$ 53,193 Average Wage

Origin (Expansion)



Northern AZ: 3%

> Flagstaff



Central AZ: 84%

- Phoenix
- Scottsdale
- Mesa
- Tempe



Southern AZ: 13%

- Tucson
- Marana

Industry (Total)

- ➤ 47% Manufacturing
- ➤ 18% Bio/Healthcare
- > 12% A&D

- ➤ 12% Business/Financial
- > 10% IT/Software

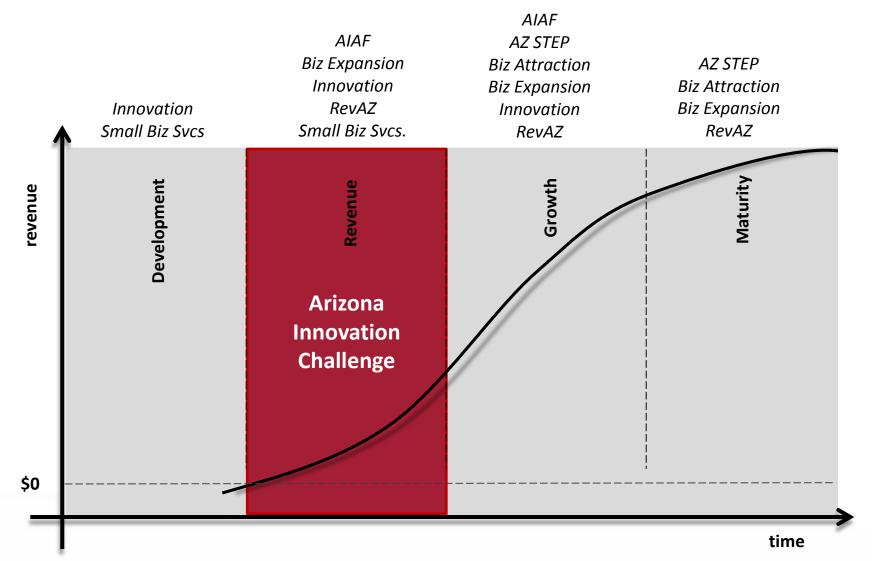


ACA BUSINESS DEVELOPMENT REPORT

BRIAN SHERMAN, SENIOR VICE PRESIDENT BUSINESS DEVELOPMENT



CONTINUUM OF CREATION INITIATIVES





ARIZONA INNOVATION CHALLENGE

- AIC grants management process
- Ongoing services and reporting
- 44 awards
 - > Jobs: **187**
 - > Average salary: \$76,017
 - > CapEx: \$6.8 million
 - Revenue \$40.3 millon
 - Capital Formation \$39.5 million





ARIZONA KNOW HOW. JOIN US.