


JUNE 12, 2018

BOARD OF DIRECTORS MEETING PUBLIC SESSION





PUBLIC SESSION AGENDA

- FY 18 RESULTS
- 2 FY 18 RESULTS: HEADQUARTERS
- **10** FY 18 ACA CLIENT ACTIVITY
- O PIPELINE UPDATES





FY 18 RESULTS

PROJECTS

87

NEW JOBS*

25,978

AVERAGE WAGE

\$58,304

CAPEX

\$3.8B

SOUTHWEST

CALIFORNIA

MIDWEST

EAST

WEST

SOUTHEAST

INTERNATIONAL



8,978 NEW JOBS\$2.7B CAPEX

-

4,735 NEW JOBS \$297M CAPEX STE

3,415 NEW JOBS **\$72.7M** CAPEX



3,214 NEW JOBS \$348M CAPEX



2,522 NEW JOBS \$162M CAPEX



1,696 NEW JOBS **\$103M** CAPEX



1,418 NEW JOBS

\$149M CAPEX

37%
BUSINESS/FINANCIAL

9%
AEROSPACE & DEFENSE

18%
IT/SOFTWARE

6% BIO/HEALTHCARE 14%
MANUFACTURING

2% OTHER 13% LOGISTICS

1%
CONSUMER PRODUCTS





FY 18 RESULTS: HEADQUARTERS

13 **PROJECTS** 3,085

NEW JOBS

28%

873 NEW JOBS

\$94M CAPEX

4%

\$74,347

AVERAGE WAGE

\$154M

CAPEX

WEST

30%

914 NEW JOBS

\$10M CAPEX

INTERNATIONAL



28% 855 NEW JOBS \$34M CAPEX

SOUTHWEST



EAST

10% 315 NEW JOBS \$11M CAPEX

SOUTHEAST



4% 128 NEW JOBS \$4M CAPEX

43% **AEROSPACE & DEFENSE**

24% BIOSCIENCE/ HEALTHCARE

18% **BUSINESS/ FINANCIAL**

5% MANUFACTURING IT/SOFTWARE

4% **OTHER**

2%



FY 18 ACA CLIENT ACTIVITY







































































































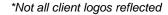


















BUSINESS ATTRACTION PIPELINE

130
OPPORTUNITIES

32,342

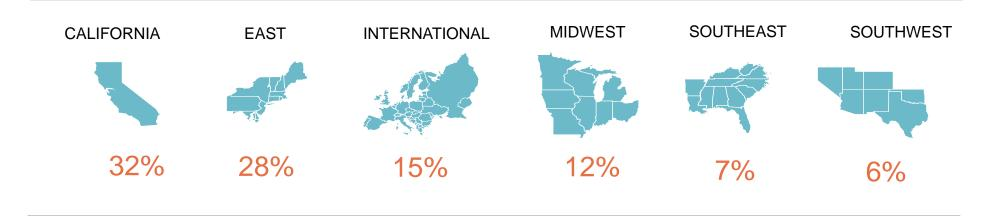
NEW JOBS

\$54,532

AVERAGE WAGE

\$10.9B

CAPEX



23%
MANUFACTURING

23%
BUSINESS/
FINANCIAL

17% IT/SOFTWARE 14% AEROSPACE & DEFENSE

7%
RENEWABLE
ENERGY

6%
BIOSCIENCE/
HEALTHCARE

5% OTHER 3% LOGISTICS





CALIFORNIA BUSINESS PIPELINE

46
OPPORTUNITIES

10,425
NEW JOBS

\$47,246

AVERAGE WAGE

\$4.8B

TOP INDUSTRIES

BUSINESS & FINANCIAL SERVICES
MANUFACTURING
BIO/HEALTHCARE





CALIFORNIA PIPELINE BY INDUSTRY

MANUFACTURING	AEROSPACE & DEFENSE	BUSINESS & FINANCIAL	BIOSCIENCE & HEALTHCARE		
11 PROJECTS	7 PROJECTS	6 PROJECTS	6 PROJECTS		
JOBS: 2,386 \$294 MILLION CAPEX WAGES: \$45,098	JOBS: 1,231 \$182 MILLION CAPEX WAGES: \$61,942	JOBS: 2,880 \$60 MILLION CAPEX WAGES: \$38,973	JOBS: 1,275 \$204 MILLION CAPEX WAGES: \$47,312		
INFORMATION TECHNOLOGY	OTHER	RENEWABLE ENERGY	TRANSPORTATION & LOGISTICS		
6 PROJECTS	5 PROJECTS	3 PROJECTS	2 PROJECTS		
JOBS: 1,029 \$12.8 MILLION CAPEX WAGES: \$70,091	JOBS: 600 \$27.2 MILLION CAPEX WAGES: \$41,310	JOBS: 449 \$4 BILLION CAPEX WAGES: \$46,025	JOBS: 600 \$27 MILLION CAPEX WAGES: \$41,310		
COMBINED TOTAL					

46 projects \$4.8B capex 10,425 jobs \$47,246 wages





BUSINESS **EXPANSION** PIPELINE

54
OPPORTUNITIES

8,253
NEW JOBS

\$56,405
AVERAGE WAGE

\$3.8B

24% BIOSCIENCE/ HEALTHCARE 23% IT/SOFTWARE 17%
BUSINESS/
FINANCIAL

14%
MANUFACTURING

9%
AEROSPACE &
DEFENSE

9% RENEWABLE ENERGY

2% LOGISTICS

2% OTHER





TOTAL BUSINESS ATTRACTION & EXPANSION PIPELINE

BY INDUSTRY

MANUFACTURING	INFORMATION TECHNOLOGY	BUSINESS & FINANCIAL	AEROSPACE & DEFENSE		
55 PROJECTS	33 PROJECTS	26 PROJECTS	19 PROJECTS		
JOBS: 8,539 \$2.3 BILLION CAPEX WAGES: \$45,676 OTHER	JOBS: 7,099 \$3.1 BILLION CAPEX WAGES: \$66,833 BIOSCIENCE	JOBS: 8,480 \$1.8 BILLION CAPEX WAGES: \$50,019 RENEWABLE ENERGY	JOBS: 5,253 \$673 MILLION CAPEX WAGES: \$75,389 TRANSPORTATION & LOGISTICS		
18 PROJECTS	15 PROJECTS	12 PROJECTS	6 PROJECTS		
JOBS: 2,341 \$959 MILLION CAPEX WAGES: \$45,234	JOBS: 3,890 \$427 MILLION CAPEX WAGES: \$54,794	JOBS: 3,791 \$4.5 BILLION CAPEX WAGES: \$49,444	JOBS: 1,202 \$186 MILLION CAPEX WAGES: \$36,092		
COMBINED TOTAL					

40,595 jobs

\$54,913 wages

184 projects

\$14B capex





