

WHEN IT COMES TO SUCCESS

ARIZONA IS ALL BUSINESS.





21 projects: attraction, expansion, creation

3,390 jobs announced; 11,019 jobs YTD

\$1.9 billion capital investment; \$2.7 billion YTD

Average salary \$56,791



FY2014 Q2 Client Activity

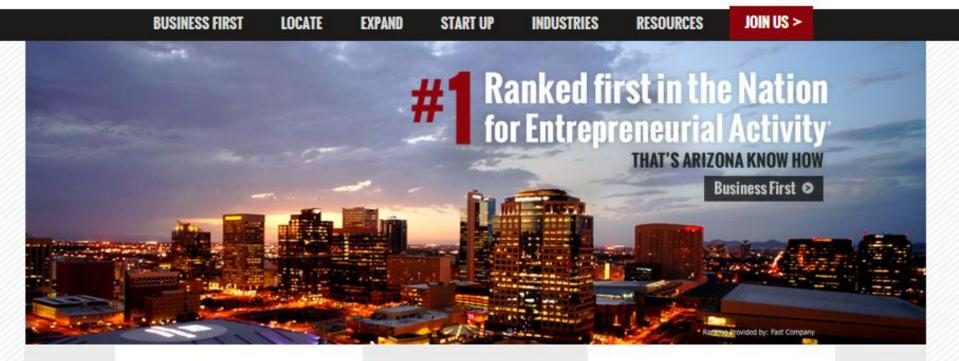






Search)

9











START YOUR AZ BUSINESS • Launch your new business venture.



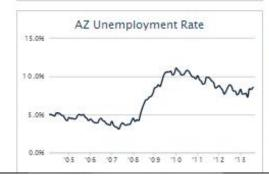


Search

9







Gross domestic product (GDP) is the market value of all officially recognized final goods and services produced within an area in a given period of time. GDP per capita is often considered an indicator of the standard of living.

The unemployment rate is a measure of the prevalence of unemployment and it is calculated as a percentage by dividing the number of unemployed individuals by all individuals currently in the labor force.

Related Data: • Labor Force

Economy Skilled Workforce Infrastructure AZ Accolades Video Gallery

Arizona offers one of the lowest costs of doing business in the United States. Coupled with fewer burdensome government regulations, a highly skilled and available workforce and an exceptional quality of life, and ours is the best state for your corporate relocation.

Locating your business in Arizona begins with contacting the ACA for an Arizona location project manager. As your single point of contact, we will make it easy to access partners around the state as well as access to information, incentives and a host of services including:

- Confidential site-selection assistance including existing buildings, build-to-suit opportunities and buildings that may not yet be listed
- Customized research and analysis of tax, real estate, utility & transportation costs
- Coordination and transportation for local visits including arranging meetings with officials, economic development professionals, workforce and educational leaders
- · Employment data, wage information and programs to help with hiring and training
- · Access to regulatory authorities; clarification of governmental regulations
- Arizona location regional and community partner information

Engage with our team today.

BUSINESS CLIMATE: INCENTIVES



Job Training Job Training grants reimburse up to 75% of eligible training expenses for employers creating new jobs, <u>Read More ></u>

View All Incentives 📀



Quality Jobs The Quality Jobs tax credit offers up to \$9,000 of Arizona income or premium tax credits spread over a three-year period for each net new quality job. <u>Read More ></u>



Qualified Facility The Qualified Facility program offers a refundable income tax credit equal eligible companies making a Capital Investment to establish or expand a Qualified Facilities, <u>Read More ></u>

LOCATE

O Incentives

Programs

Community Profiles

International Business Services

INTERESTED IN MOVING?

Get help locating your business in Arizona.

First Name

Last Name

Company Name



Contact Phone

Email Address

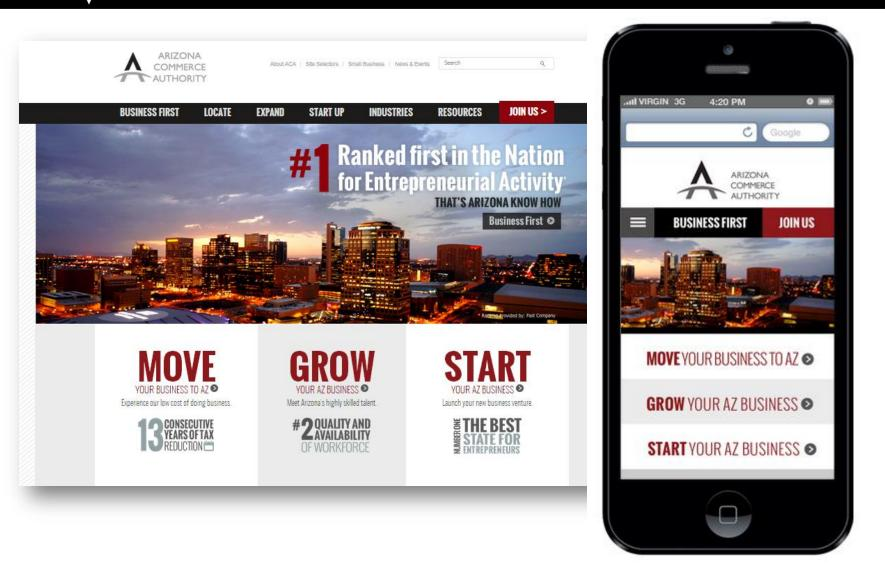
Tell Us About Your Project

Do you sell to any foreign markets? Yes No

Do you need financing (debt or equity)? Yes No

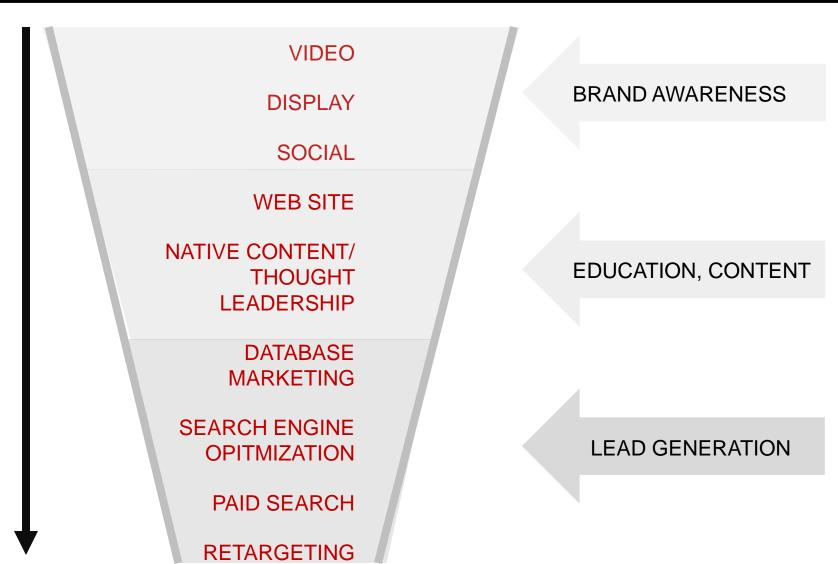
A PROVIDE TO BROAD THE OTHER PROPERTY AND A DESCRIPTION

Responsive Technology





Digital Execution



ARIZONA COMMERCE AUTHORITY

Advertising Placement

Forbes



Bloomberg Businessweek[®]





LOS ANGELES BUSINESS JOURNAL



Boston Business Journal





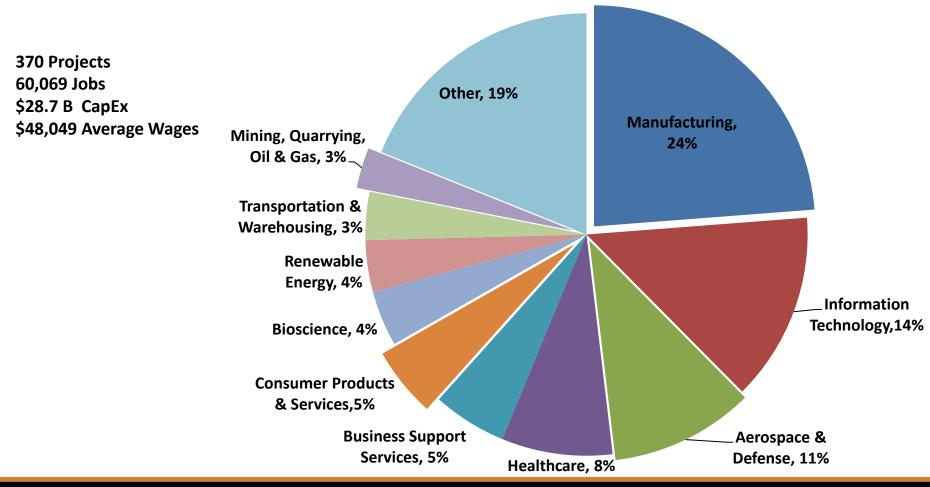
Advancing Job Creation in Arizona:

- Pipeline Projects
- Business Attraction
- Business Expansion





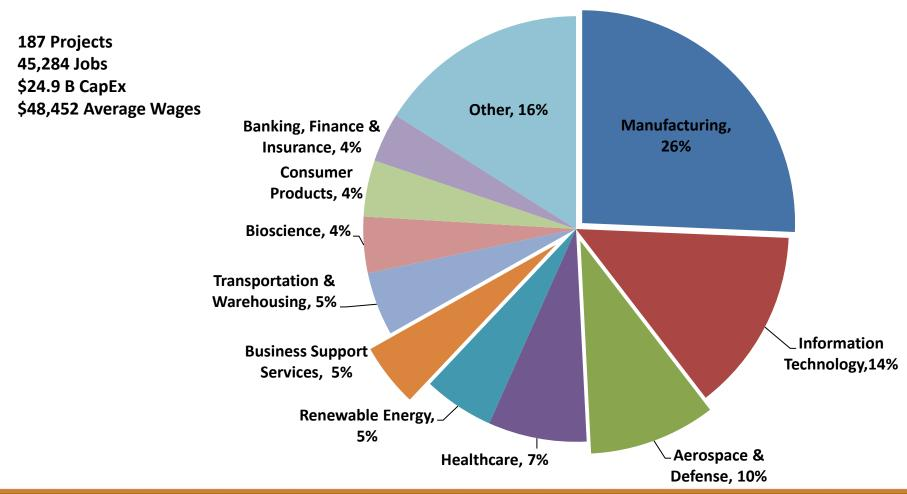
Pipeline Projects (All ACA) Business Attraction and Expansion Pipeline by Industry Segment, YTD Q2-2014





Business Attraction Pipeline, Industry

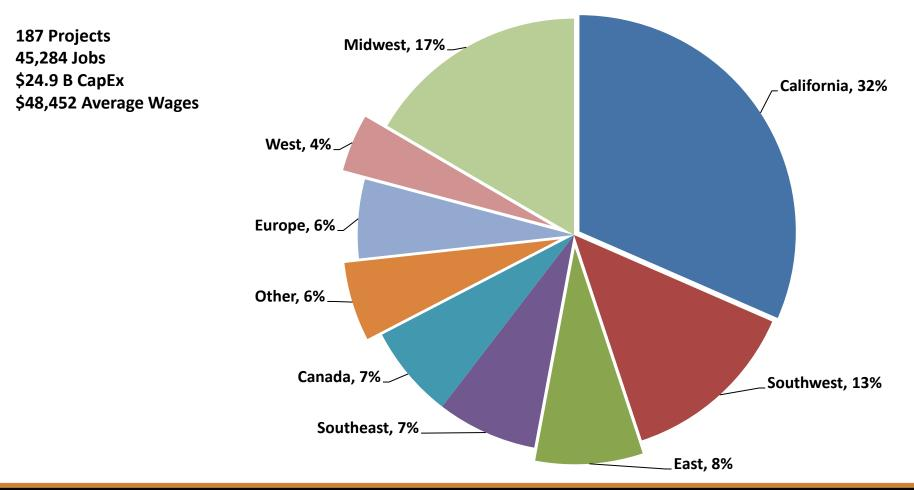
Pipeline Projects (BA) Business Attraction Pipeline by Industry Segment, YTD Q2-2014





Business Attraction Pipeline, Origin

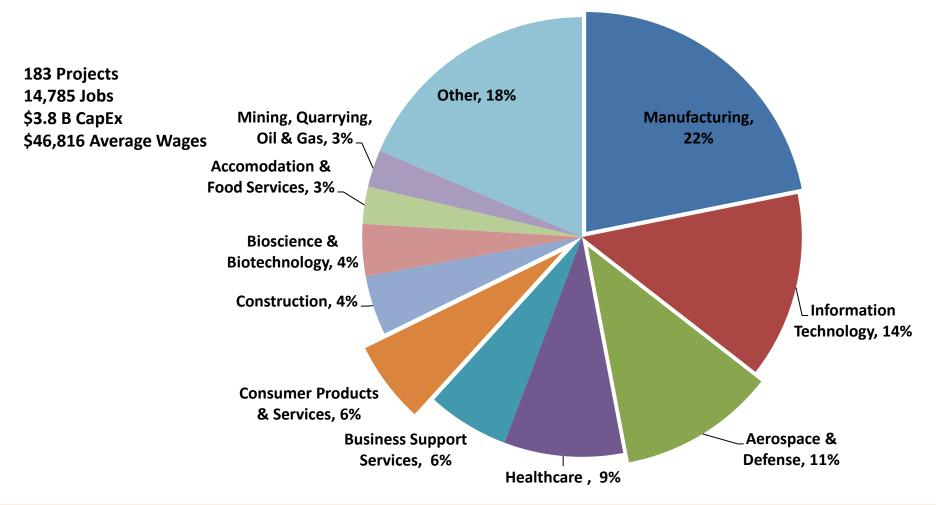
Pipeline Projects (BA) Business Attraction Pipeline by Geographic Segment, YTD Q2-2014





Business Expansion Pipeline, Industry

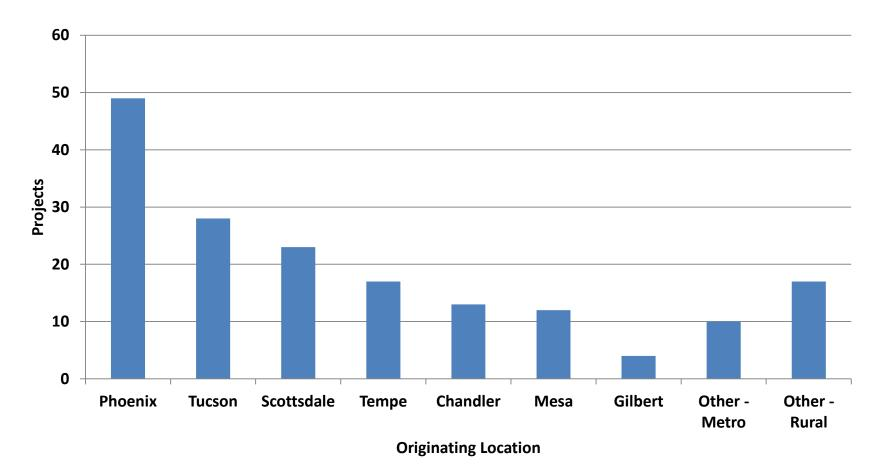
Pipeline Projects (BE) Business Expansion Pipeline by Industry Segment, YTD Q2-2014





Business Expansion Pipeline, Origin

All Projects (BE) Business Expansion Pipeline by City/Town, YTD Q2-2014









Clear Demand







Recoleta Digital Media

Introducing The Personal Grocery Circular







Advancing Arizona's Innovation Ecosystem:

- Arizona Innovation Challenge
- Venture Ready
- Invest Southwest/Venture Madness







- A series of statewide science related events held February-March
- Hundreds of venues and collaborators, thousands of attendees!
- Focused on STEM, education and innovation in AZ
- Leverage and Re-Align Existing Assets For STEM
- Brand Arizona as a worldwide leader in STEM



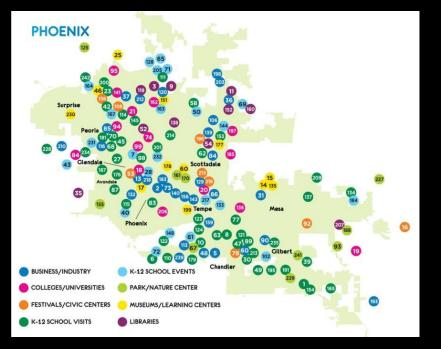


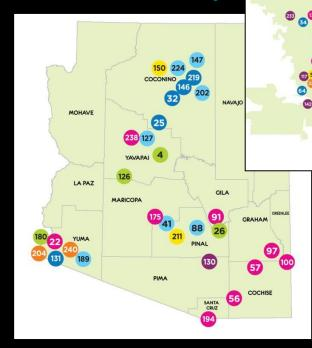
Numbers at a Glance

- 450+ collaborators
- 40 Arizona Cities & Towns 240 venues
- 500+ events statewide



- 98% visitor satisfaction (2013)





TUCSON



SciTech Collaborative leads to economic development



Education

Industry

Collaboration Civic engagement Community STEM Branding Awareness of jobs Increased quality of life



Community







Festival Growth

- **125%** increase in regional community initiatives
- **100%** increase in attendance at kickoff STEM conference in Sept.
- 20%+ increase of collaborators engaged
- **20%+** increase in number of events
- **20%+** anticipated increase in total attendance
- Event maturation for example...
 - Chandler anticipates 20K+ this year (1,500 in year 1)
 - ASU Key event will likely see 20K+ (5,000K in year I)
 - Tempe anticipates 6K+ this year (1,500 in year 1)











ARIZONA COMMERCE AUTHORITY

ARIZONA KNOW HOW. JOIN US.

azcommerce.com 602.845.1200 800.542.5684